

GMT MONTHLY MEMBERSHIP PROGRESS REPORT

Multiple District 1

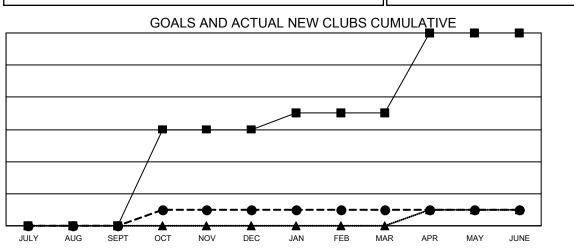
Results as of: 6/30/2020

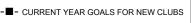
LOCATION: ILLINOIS

GMT: OPEN

GMT CA 1

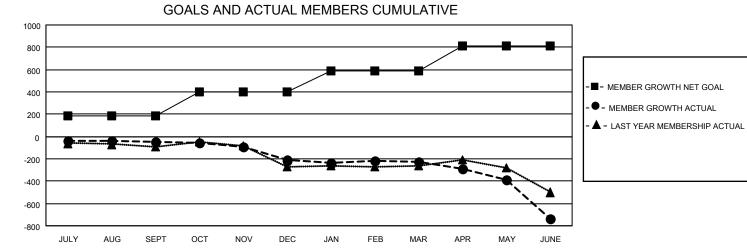
Clubs				Members				
	RESULTS FOR	R 2019-2020		RESULTS FOR 2019-2020				
QUARTER	NEW CLUB GOAL	NEW CLUBS	DROPPED CLUBS	QUARTER MEM	BER GROWTH NET GOAL	MEMBER GROWTH ACTUAL	DROPPED MEMBERS ACTUAI (including transfers)	
JULY/AUG/SEPT	0	0	3	JULY/AUG/SEPT	184	289	304	
OCT/NOV/DEC	6	1	7	OCT/NOV/DEC	213	269	407	
JAN/FEB/MAR	1	0	1	JAN/FEB/MAR	188	308	300	
APR/MAY/JUNE	5	0	4	APR/MAY/JUNE	223	77	569	





- CURRENT YEAR ACTUAL NEW CLUBS

▲ - LAST YEAR ACTUAL NEW CLUBS



DROPPED CLUBS: 15		264 CLUBS OF 484 ADDED 1 OR MORE NEW MEMBERS	GENDER DISTRIBUTION		
			MALE	9,763 (74.42%)	
DROPPED MEMBERS			FEMALE	3,356 (25.58%)	
DECEASED	212	CLICK HERE FOR CUMULATIVE	TOTAL FAMILY UNIT MEMBERS		1,877
CLUB CANCELLED 74		MEMBERSHIP DATA			
OTHER 1,294			FAMILY MEMBERS PAYING HALF		970
TOTAL	1,580		0000		

© Copyright 2020, Lions Clubs International, All Rights Reserved.